DIGITALCOMMONS — @WAYNESTATE —

Elephant

Volume 2 | Issue 4

Article 3

1-1-2000

Living African elephants belong to two species: Loxodonta africana (Blumenbach, 1797) and Loxodonta cyclotis (Matschie, 1900)

Peter Grubb

Colin P. Groves Department of Archaeology & Anthropology, Australian National University

Joseph P. Dudley Department of Biology and Wildlife, University of Alaska

Jeheskel Shoshani Department of Biology, University of Asmara; Elephant Research Foundation

Follow this and additional works at: https://digitalcommons.wayne.edu/elephant

Recommended Citation

Grubb, P., Groves, C. P., Dudley, J. P., & Shoshani, J. (2000). Living African elephants belong to two species: Loxodonta africana (Blumenbach, 1797) and Loxodonta cyclotis (Matschie, 1900). Elephant, 2(4), 1-4. Doi: 10.22237/elephant/1521732169

This Article is brought to you for free and open access by the Open Access Journals at DigitalCommons@WayneState. It has been accepted for inclusion in Elephant by an authorized editor of DigitalCommons@WayneState.

Living African elephants belong to two species: Loxodonta africana (Blumenbach, 1797) and Loxodonta cyclotis (Matschie, 1900)

Cover Page Footnote

The help received from staff of many museums and national parks where data have been collected is greatly appreciated. Special thanks to Samantha Bricknell, Kes Hillman-Smith, Eleanor Marsac, and Susan K. Bell. This and the following three papers were reviewed by John F. Eisenberg and by Ian M. Redmond.

<u>Elephant</u>, Volume 2, Number 4, pages 1-4 Copyright © 2000 Elephant Research Foundation

EDITORS' NOTES: This and the accompanying three articles that follow may be read in tandem, for they are a cohesive four-part report on taxonomy, habitats, and possible implication of the conservation status of African elephants.

LIVING AFRICAN ELEPHANTS BELONG TO TWO SPECIES: LOXODONTA AFRICANA (BLUMENBACH, 1797) AND LOXODONTA CYCLOTIS (MATSCHIE, 1900) by Peter Grubb [1], Colin P. Groves [2], Joseph P. Dudley [3], and

Jeheskel Shoshani # [4]

 [1] 35 Downhills Park Road, London N17 6PE, England;
[2] Department of Archaeology & Anthropology, Australian National University, Canberra, ACT 0200, Australia;

[3] Department of Biology and Wildlife, University of Alaska, Fairbanks, Alaska 99775-0180, USA;

 [4] Department of Biology, University of Asmara, P. O. Box 1220, Asmara, Eritrea; and Elephant Research Foundation, 106 East Hickory Grove Road, Bloomfield Hills, Michigan 48304, USA.
To whom correspondence should be addressed.

" To whom correspondence should be addressed.

Abstract. Living bush and forest African elephants, hitherto regarded as a single species, are evolutionarily and ecologically distinct forms. They deserve to be ranked as full species: the bush African elephant, *Loxodonta africana* (Blumenbach, 1797), and the forest African elephant *Loxodonta cyclotis* (Matschie, 1900). *L. cyclotis* is phylogenetically more primitive than *L. africana*. The implications of this designation may help in conserving these keystone species.

INTRODUCTION

The African elephant, the world's largest living land animal, is generally considered to belong to a single species, Loxodonta africana, with two subspecies: the larger Bush African Elephant L. a. africana (Blumenbach, 1797) in savannah, bush and lightly forested regions of Africa, and the smaller Forest African Elephant L. a. cyclotis (Matschie, 1900), in rain forest (Dudley et al., 1992; Laursen and Bekoff, 1978; Matschie, 1900; Western, 1986). Frade (1955), one of the few authors to propose previously that Bush African elephant (BAE) and Forest African elephant (FAE) are distinct species, pointed out numerous differences in body build, ear shape and tusk form, and in the skull and postcranial skeleton. Allen (1936) tended to accept that they are different species. But Backhaus (1958), on the basis of a visit to the African elephant training station at Gangala na Bodio, in Garamba National Park, Democratic Republic of the Congo (DRC, formerly Zaire), on the boundary of the forest and savannah zones, claimed to find numerous intermediates between Bush and Forest types. This and similar but less substantiated claims (that the two forms are not sharply different) have commonly been used to dismiss any idea that separation of them is taxonomically feasible or desirable.

MATERIALS AND METHODS

Two of us (PG, CPG) measured 295 African elephant skulls of all ages, from all regions of Africa south of the Sahara. Kes Hillman Smith kindly sent us the measurements for a few others. Data have been entered into a SPSS file (Statistical Package for the Social Sciences) which lays out measurements and identifying information in convenient form for data retrieval. These files are available on request from CPG (other details are given in Groves and Grubb, 2000).

RESULTS AND DISCUSSION

Combined results of our own and others' data on living elephants, indicate the enormous differences between BAEs and FAEs and the way they are instantly recognizable over vast areas. These observations entirely vindicate Frade's opinion, we are now resurrecting his view that they form two distinct species, *L. africana* (the Bush African Elephant) and *L. cyclotis* (the Forest African Elephant).

The BAEs have larger, broader and more pneumatized crania, especially the forehead, is enormously honeycombed with air cells; FAEs are wider across the skull roof (the temporal lines), are relatively broader across the tusk bases and, especially, have a long "spout", the chin region of the lower jaw. In both species, males grow throughout life, but BAE bulls grow faster and end up much larger (Fig. 1, Table 1).



Figure 1. Crania and mandibles of adult males of (left) Loxodonta cyclotis and (right) L. africana [modified after Kingdon, 1997, p. 308]; cf. Table 1 for comparison.


In the field, the two species can be most readily distinguished by the following features (cf. Table 1 for summary). First is the shape and size of the ears: in the BAE they are huge and triangular and tend to overlap across the top of the neck, in the Forest species they are smaller and rounded. Next is the shape of the tusks, which in BAEs are sturdy and curve outward and forward as well as down while in FAEs they are thinner and directed mainly down; FAEs' tusks also tend to be much longer for the size of the animal. The forequarters of FAEs are lower than the hindquarters, and the whole body build is more compact. Strongly pneumatized cranium in the BAEs causes the cranium behind the eyes (the temporal fossae) to flare out below the temporal ridges, whereas in the FAE there is less pneumatization, so the cranium walls drop vertically behind the eyes, and the forehead slopes back more sharply.

When compared to earlier, ancestral African elephants (Shoshani and Tassy, 1996), most of the features in L. cyclotis are more primitive with respect to those in L. africana, and, as perceptively noted by Kingdon (1979), the L. cyclotis skull is similar in many respects to that of L. adaurora, which lived in East Africa in the late Pliocene (about 4 to 2 million years ago).

Groves and Grubb (2000) provide evidence that the two species sometimes hybridize where their ranges meet. In summary, we have no evidence of any hybrids in northern DRC, in the Uele River region where forest meets savannah and FAE meets BAE, but hybrids do occur in the Uganda-Congo border region. Many people are under the impression that different species do not hybridize, but this is not so. Hybrid zones between distinct species in the wild have been plentifully reported for warm-blooded vertebrates, both birds (Moore, 1977) and mammals

Elephant

Table 1. Differences between the two living species of Loxodonta [*]



Loxodonta africana Bush African Elephant

Shoulder height [a] (in meters) Weight (in kilograms) General build Body build Withers cf. loins Carriage of head Ears: general shape Ears: lappet Tusks: diameter at base [b]

Character

Tusks: shape Growth: males Growth: females Growth spurt, male only Skull — cranium: rostrum diploe (pneumatization) distance between temporal lines nasal aperture anterior end of rostrum occipital plane posterior palatine foramen Skull — mandible: mandible mandibular condyles mandibular symphysis

Cheek teeth Stylohyoid bone

Behavior and Ecology: vocalization frequency habitat fundamental niche social organization modal group size bulls Conservation: total estimated population threat of extirpation females 2.2 to 2.6 4,000 to 7,000 more slender back markedly concave about equal high triangular long, pointed male: 155 to 196 female: 80 to 119 curved out and forward lifelong lifelong

males 3.2 to 4.0

more flared much more marked

at Molar IV eruption


less than length of narial openings narrower # slight dorsal concavity slopes forward smaller

shorter, taller more rounded shorter (mean in adult males 169 mm)

high-crowned postero-dorsal edge flatter, tip of inferior ramus sharper

lower range of 14-24 hertz # mesic to arid woodland and savannah grazer-browser extended family 4 to 14 transient associations

200,000 to 430,000 moderate



Loxodonta cyclotis Forest African Elephant

2.4 to 3.0 # 1.8 to 2.4 # 2,000 to 4,000 # more compact nearly straight lower low rounded short, round male: 70 to 155 # female: 57 to 83 # straight, downpointing # lifelong ceases at maturity none

less flared # little marked #

equal to length of narial openings wider deep dorsal concavity more upright # larger

longer, lower # transverse-oval # absolutely and relatively longer (mean in adult males, 185 mm) # lower-crowned # postero-dorsal edge sharper, inferior ramus with flattened tip #

lower range of 5 hertz moist semi-deciduous and rainforest # browser-frugivore nuclear family 2 to 4 solitary

80,000 to 210,000 high

[*]. Illustration by Gary H. Marchant mostly after Sikes' (1971, pp. 12-16) descriptions.

 [a]. after Christy (1924), Malbrant and Maclatchy (1949), Morrison-Scott (1947), Roeder (1970), and records at the Powell-Cotton Museum in Birchington, Kent, England.

[b] maximum diameter of incisor alveolus; our own data.

In addition, according to Sikes (1971, p. 15, plate 7) number of nail-like structures varies in both species. At birth, both have five "toes", some wear down and are lost during life; thus, one may observe in adult *L. africana* 4 or 5 on the forefeet, and 3 to 5 on the hind feet; corresponding numbers for *L. cyclotis* are 5 and 4 to 5. Ja

w le ca nc di E

di ol el at

21

A

hi bi

S(

8

1¢

(]

SĮ

it

(1

Π

A

tl (¦

SI

SI

е

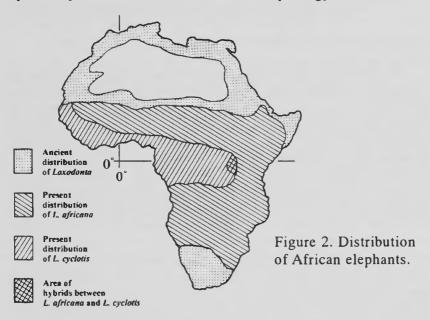
а

n

^{# =} a primitive character within Proboscidea (mostly after Shoshani and Tassy, 1996).

(Gray, 1972; Jolly *et al.*, 1997), but in the present case it seems we can speak of just occasional hybrids rather than a hybrid zone, let alone panmixia (interbreeding without any barriers), so the two cannot be said to share a common gene-pool. [It is interesting to note that in captivity there has even been a hybrid between the two different genera of living elephants, *Loxodonta* (African) and *Elephas* (Asian) (Lowenstein and Shoshani, 1996)!]

Ecologically, the two elephant species occupy distinctly different environments, with little habitat overlap (Fig. 2). Most of our knowledge on the ecology and behavior of African elephants comes from studies of L. africana (Douglas-Hamilton and Douglas-Hamilton, 1975; Moss, 1988; Poole and Moss, 1981; Sikes, 1971). Only recently has some information become available on L. cyclotis (Barnes and Barnes, 1992; Fay and Agnagna, 1991; Turkalo, 1996), and this has recently been highlighted by Tangley (1997). The FAE is much more of a browser and frugivore than the BAE; it lives in much smaller social groups, and it communicates with very low frequency calls, as low as 5 hertz (Tangley, 1997), well below the 14-24 hertz reported for Asian elephants (Payne et al., 1986) and for BAEs (Langbauer et al., 1991). The differences in diet and social behavior are related to habitat but not constrained by it; they are species-specific traits as are those in morphology.



Given the degree of these differences, together with emerging data on DNA (work by N. Georgiadis and A. Templeton, reported by Tangley, 1997, plus the findings of Barriel *et al.*, 1999), and the low level of hybridization with inferred genetic independence, it appears that the world's largest living land mammal consists of two species: the massive BAE, *L. africana*, and the much smaller (but still spectacularly large) FAE, *L. cyclotis*.

The ranking of *L. cyclotis* as a distinct species has important implications for conservation strategies, in particular, the need to manage BAEs and FAEs separately. In the 1970s populations of African elephants numbered about 1.5 million; presently, there are about 500,000, of which a quarter to a third are reported to be FAEs (Allen, 1936; Said *et al.*, 1995; Tangley, 1997, p.1417). The Asian elephant, *Elephas maximus*, is likewise threatened; the populations held as quasi-domesticated are not self-sustaining, they are declining at rates equal to or exceeding those in the wild (Sukumar, 1989). The FAE has been recognized as a keystone species (Dudley *et al.*, 1992; Western, 1989) and a super keystone species (Shoshani, 1992, 1993) because of its huge size and the effect it has on its habitat. Protecting elephants implies allocating a large area for their survival, an area which can house numerous other species, large and small, in the same ecosystem.

Biodiversity of large mammals is severely underestimated. The existence of a narrow hybrid zones among large mammals can be detected in casual field surveys, which it is not the case for small mammals and other animals that have to be trapped for close investigation. This simple fact has led to the downgrading of perfectly distinct, diagnosable species to a level where they become taxonomically "invisible" and thus lost to biodiversity studies. There are many examples of large mammal genera in which single species are currently supposed to extend through forest and savannah zones (as in the elephant case treated here), and this series of case studies might be a place to start testing the proposition that their biodiversity has been underestimated.

CONCLUSIONS

Data presented here and by Groves and Grubb (2000) provide evidence for species distinctiveness between the BAE and the FAE, properly designated as *Loxodonta africana* (Blumenbach, 1797) and *Loxodonta cyclotis* (Matschie, 1900). These finding concur with Barriel *et al.*, (1999) observations — "The analyses of extant taxa only and of both extant and extinct taxa show that *L. a. cyclotis* is highly divergent from *L. a. africana*. It is as divergent from *L. a. africana* as *Loxodonta* is divergent from *Elephas*." Elevation of the FAE from a subspecies to a species category, may provide a basis for separate management and conservation strategies leading to better protection for the two African elephants species.

ACKNOWLEDGMENTS

The help received from staff of many museums and national parks where data have been collected is greatly appreciated. Special thanks to Samantha Bricknell, Kes Hillman-Smith, Eleanor Marsac, and Susan K. Bell. This and the following three papers were reviewed by John F. Eisenberg and by Ian M. Redmond.

LITERATURE CITED

- Allen, G. M. (1936). Zoological results of the George Vanderbilt African Expedition of 1934. Part II—The forest elephant of Africa. <u>Proceedings of</u> <u>the Academy of Natural Sciences of Philadelphia</u>, 88:15-44.
- Backhaus, D. (1958). Zur Variabilität der ausseren systematischen Merkmale des afrikanischen Elefanten (Loxodonta Cuvier, 1825). Säugetierkundliche Mitteilungen, 6(4):166-173.
- Barnes, R. F. W. and Barnes, K. L. (1992). Estimating decay rates of elephant dung-piles in forest. <u>African Journal of Ecology</u>, 30(4):316-321.
- Barriel, V., Thuet, E., and Tassy, P. (1999). Molecular phylogeny of Elephantidae. Extreme divergence of the extant forest African elephant. <u>Comptes Rendus de l'Académie des Sciences</u>, Série III, Tome 322, Issue 6:447-454.
- Blumenbach, J. F. (1797). <u>Handbuch der Naturgeschichte</u> (5th edn). Dieterich, Göttingen, xviii + 714 + 32 unnumbered pp. + 2 folded leaves of plts.
- Christy, C. (1924). <u>Big Game and Pygmies</u>. MacMillan & Co. Ltd., London, xxxi + 325 pp.
- Douglas-Hamilton, I. and Douglas-Hamilton, O. (1975). <u>Among the</u> <u>Elephants</u>. Viking Press, New York, 285 pp.
- Dudley, J., Mensah-Ntiamoah, A. Y., and Kpelle, D. G. (1992). Forest elephants in a rainforest fragment: preliminary findings from a wildlife conservation project in southern Ghana. <u>African Journal of Ecology</u>, 30(2):116-126.
- Fay, J. M. and Agnagna, M. (1991). A population survey of forest elephants (Loxodonta africana cyclotis) in northern Congo. <u>African Journal of</u> <u>Ecology</u>, 29(3):177-187.
- Frade, F. (1955). Ordre des proboscidiens (Proboscidea Illiger, 1811). In <u>Traité de Zoologie</u> (ed. P.-P. Grassé), pp. 715-875. Masson et Cie Éditeurs, Paris, 17(1):1-1170. 1671.
- Gray, A. P. (1972). <u>Mammalian hybrids: a check-list with bibliography</u>. Commonwealth Agricultural Bureaux, Slough (England), 262 pp.
- Groves, C. P. and Grubb P. (2000). Do Loxodonta cyclotis and L. africana interbreed? <u>Elephant</u>, 2(4):4-7.
- Jolly, C. J., Woolley-Barker, T., Beyene, S., Disotell, T. R., and Phillips-Conroy, J. E. (1997). Intergeneric hybrid baboons. <u>International Journal</u> of Primatology, 18:597-627.

- Kingdon, J. (1979). <u>East African mammals: an atlas of evolution in Africa.</u> Volume III Part B: Large mammals. Academic Press, London, v + 436 pp.
- Kingdon, J. (1997). <u>The Kingdon field guide to African mammals</u>. Natural World, Academic Press, San Diego, 465 pp.
- Langbauer, W. R., Jr., Payne, K. B., Charif, R. A., Rapaport, L., and Osborn, F. V. (1991). African elephants respond to distant playbacks of lowfrequency conspecific calls. Journal of Experimental Biology, 157:35-46.
- Laursen, L. and Bekoff, M. (1978). Loxodonta africana. Mammalian Species, 92:1-8.
- Lowenstein, J. M. and Shoshani, J. (1996). Proboscidean relationships based on immunological data. In <u>The Proboscidea: evolution and palaeoecology</u> of elephants and their relatives (ed. J. Shoshani and P. Tassy), pp. 49-54. Oxford University Press, 472 pp.
- Malbrant, R. and Maclatchy, A. (1949). Faune de l'Equateur africain français, 2: Mammifères. Lechevalier, Paris, 323 pp.
- Matschie, P. (1900). Über geographische Albarten des Afrikanischen elephantens. <u>Sitzungsberichte Gesellschaft naturforschunde Freunde</u> <u>Berlin</u>, 8:189-197.
- Moore, W. S. (1977). An evaluation of narrow hybrid zones in vertebrates. <u>Quarterly Review of Biology</u>, 52:263-277.
- Morrison-Scott, T. C. S. (1947). A revision of our knowledge of African elephants' teeth with notes on forest and "pygmy" elephants. <u>Proceedings of the Zoological Society of London</u>, 117(2/3):505-527.
- Moss, C. J. (1988). <u>Elephant memories: thirteen years in the life of an</u> <u>elephant family</u>. William Morrow and Company, Inc., New York, 336 pp.
- Payne, K. B., Langbauer, Jr., W. R., and Thomas, E. M. (1986). Infrasonic calls of the Asian elephant (*Elephas maximus*). <u>Behavioral Ecology and Sociobiology</u>, 18(4):297-301.
- Poole, J. H. and Moss, C. J. (1981). Musth in the African elephant, Loxodonta africana. Nature, 292(5826):830-831.
- Roeder, U. (1970). Ueber der Zwergelefanten-Vorkommen im Südwestern des Kameruner Waldgebietes. <u>Säugetierkundliche Mitteilungen</u>, 18, 197-205.
- Said, M. Y., Chunge, R. N., Craig, G. C., Thouless, C. R., Barnes, R. F. W., and Dublin, H. T. (1995). African Elephant Database 1995, <u>Occasional</u> Paper of the IUCN Species Survival Commission, No. 11:iv, 1-225.
- Shoshani, J. (1992). Why save elephants? In <u>Elephants: majestic creatures of</u> <u>the wild</u> (consult. ed. J. Shoshani), pp. 226-229. Rodale Press, Emmaus (Pennsylvania), 240 pp.
- Shoshani, J. (1993). Elephants: the super keystone species. Swara, 16(2):25-29.
- Shoshani, J. and Tassy, P. (eds) (1996). <u>The Proboscidea: evolution and</u> <u>palaeoecology of elephants and their relatives</u>. Oxford University Press, 472 pp.
- Sikes, S. K. (1971). <u>The natural history of the African elephant</u>. Weidenfeld and Nicolson, London, xxv + 397 pp.
- Sukumar, R. (1989). <u>The Asian elephant: ecology and management</u>. Cambridge University Press, 251 pp.
- Tangley, L. (1997). In search of Africa's forgotten forest elephant. <u>Science</u>, 275:1417-1419.
- Turkalo, A. K. (1996). Studying elephants by direct observation in the Dzanga clearing: an update. <u>Pachyderm</u>, 22:59-60.
- Western, D. (1986). The pygmy elephant: a myth and a mystery. <u>Pachyderm</u>, 7:4-5.
- Western, D. (1989). The ecological role of elephants in Africa. <u>Pachyderm</u>, 12:42-45.